### Annual Report 2018-19

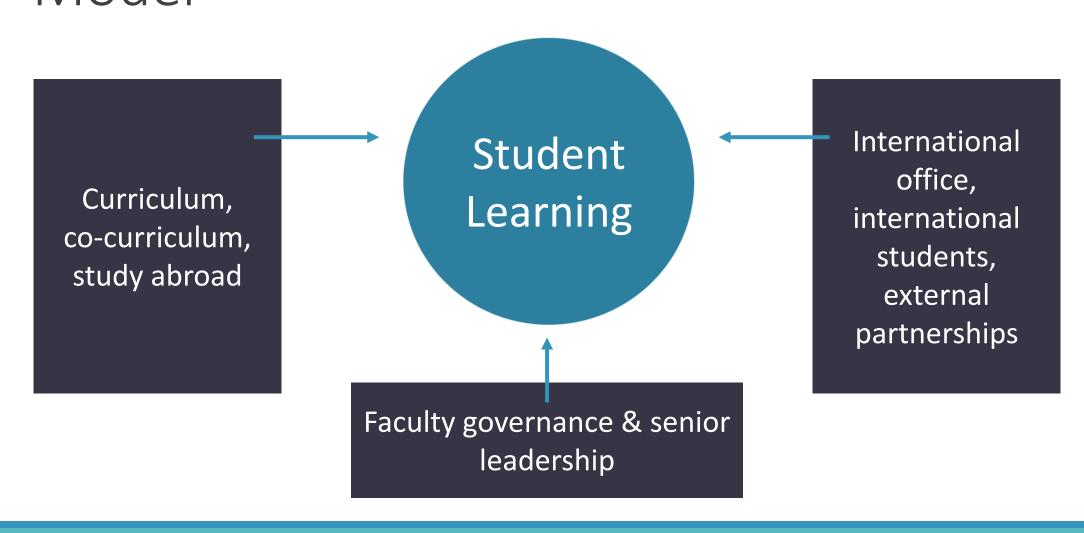
OFFICE OF INTERNATIONAL EDUCATION: ENGAGE THE WORLD

BELOIT COLLEGE

#### Table of Contents

Liberal Arts Internationalization Model Slide 3 2018-19 Priorities Slide 4 International Student Data Slides 5-11 Study Abroad Data **Slides 12-23** Questions for 2019-20 Slide 24 Slide 25 **Data Sources** 

### Liberal Arts College Internationalization Model



#### 2018-2019 Priorities

Priorities	Action Steps
Study abroad as High Impact Practice: Interconnected with other HIPs International Education for All	<ul> <li>Integrative Learning discussion series:</li> <li>Global Learning and other frameworks</li> <li>AAC&amp;U General Education Conference</li> <li>Whole Student Learning outcomes Project</li> </ul>
<ul><li>Equity &amp; Inclusion in</li><li>Study Abroad</li><li>The International Student Experience</li></ul>	<ul> <li><u>Video</u> on the value of study abroad for alumni</li> <li>Study abroad <u>myth busters</u></li> <li><u>Beloit International Student Career Services</u></li> </ul>

### International Student Data

#### Highlights

```
17% of 1<sup>st</sup> year students (20% in fall 2018)
```

Higher % of Males than in the Domestic

**Student Population** 

84% of Degree-Seeking International Students

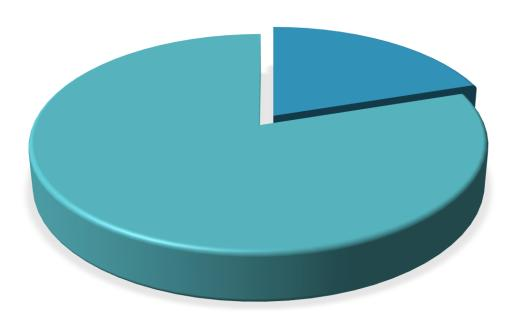
come from 11 Asian Countries

65% of 17/18 graduates majored in EcoN,

POLS/IR or Math/CS

#### International First Year Students Fall 2018

#### 53 International (20%



Fall 2019 projected first-year enrollment: 260

International First Year: 45

Domestic First-Year: 215

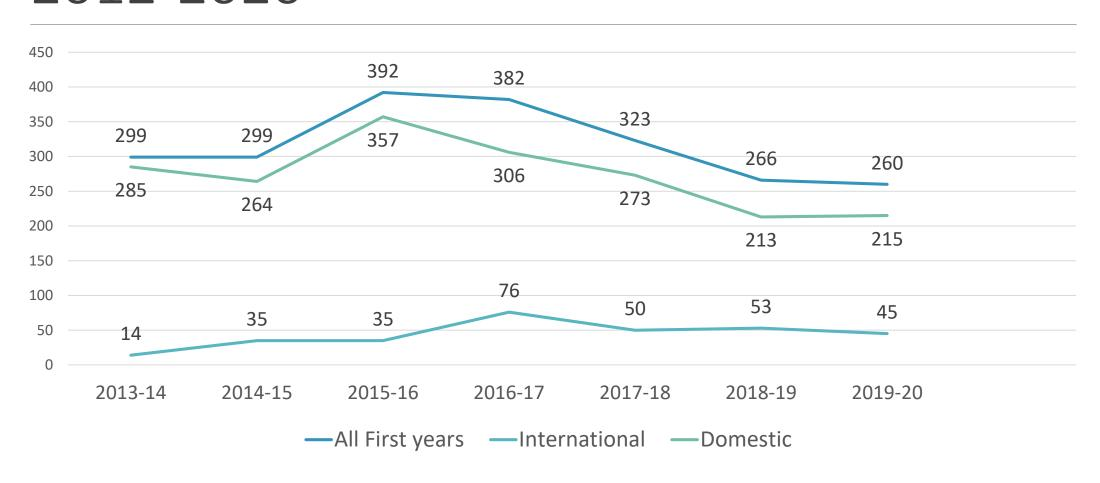
Additionally: 8 Exchange

213 Domestic (80%)

**TOTAL: 266** 

Source: 2018-19 Common Data Set

### Domestic and International First Years 2012-2020



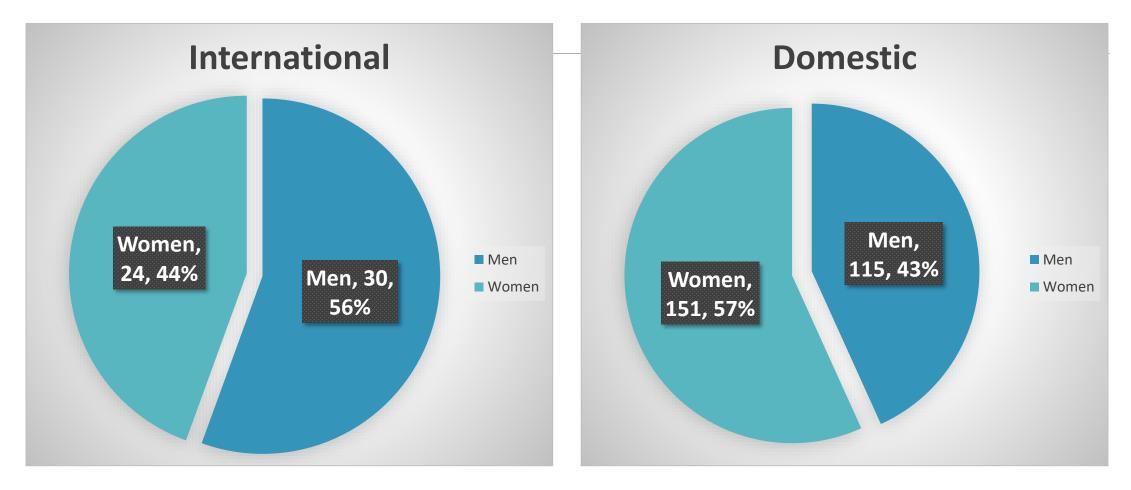
# International Degree-Seeking and Exchange

	Degree-seeking 1 <sup>st</sup> -4 <sup>th</sup> yr Enrolled in Coursework	Exchange	Total International Students
2015-16	118 (35 1 <sup>st</sup> yr)	15	133
2016-17	177 (76 1st yr)	17	194
2017-18	205 (50 1 <sup>st</sup> yr)	13	218
2018-19	212 (53 1 <sup>st</sup> yr)	13	225
2019-20	195 (44 1 <sup>ST</sup> yr)	8	203

Note: Fall semester enrollments

Sources: Common Data Set, OIE records

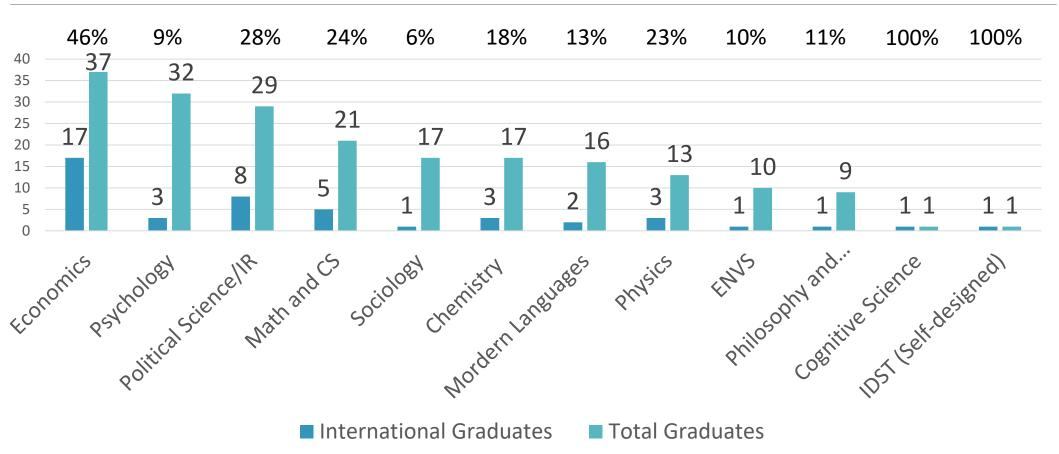
### 2018/19 First-Year Student Sex Ratio



Note: Gender breakdown is binary due to the nature of data collection

Source: Beloit College Uncommon Data Set

# 2017-18 International Graduates by Department

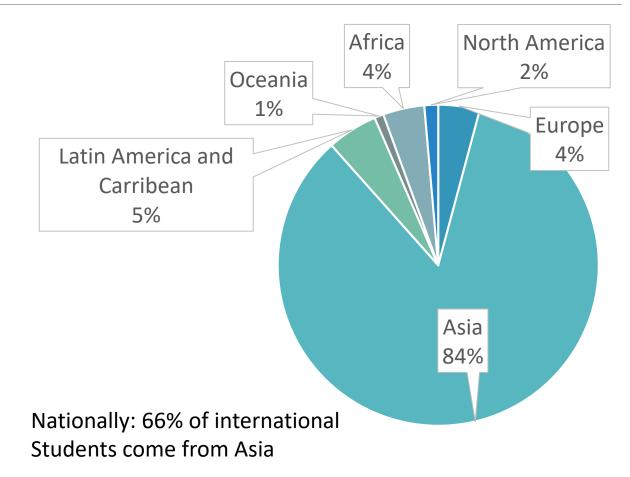


Source: Beloit College Uncommon Data Set

### International Degree Students By Region 2018-2019

Source: Beloit College Uncommon Data Set

- 6 African countries: Congo (1), Ghana (3), Mauritius (1), Rwanda (2) Zambia (1) Zimbabwe (1)
- 11 Asian countries: Afghanistan (2), Bangladesh (3), Cambodia (2), China (96), India (21), Indonesia (1), Japan (11), Korea (11), Myanmar (2), Nepal (11), Pakistan (2), Vietnam (20)
- 8 European countries: Albania (1), Belgium (1), Italy (1), Moldova (1), Montenegro (1), Russia (1), Switzerland (1), United Kingdom (2)
- 5 Latin American & Caribbean countries: Bahamas (4), Ecuador (4), Guatemala (1), Panama (1) Saint Kitts & Nevis (1)
- 1 North American country: Canada (3)
- 1 country in Oceania: Australia (2)



### Study Abroad (SA) Data

#### Highlights

31% of Juniors in 2018/19 (52% in 2014/15)

Highest SA by Dept: MLL, POLS/IR, Psych

\$8,317 Average SA tuition, \$16,104 Domestic

Most underrepresented: Hispanic

65% Female, 35% Male

Largest Regional Destination: Europe

Influencers: Came knowing, FYI Advisor, Peers

### Characteristics of Study Abroad at Beloit

Abundant choice & options for all majors and minors

>80% University Enrollment <20% Provider Program

Bi-Lateral (Beloit-Partner University) and Multi-Lateral (ISEP) Exchange Partnerships

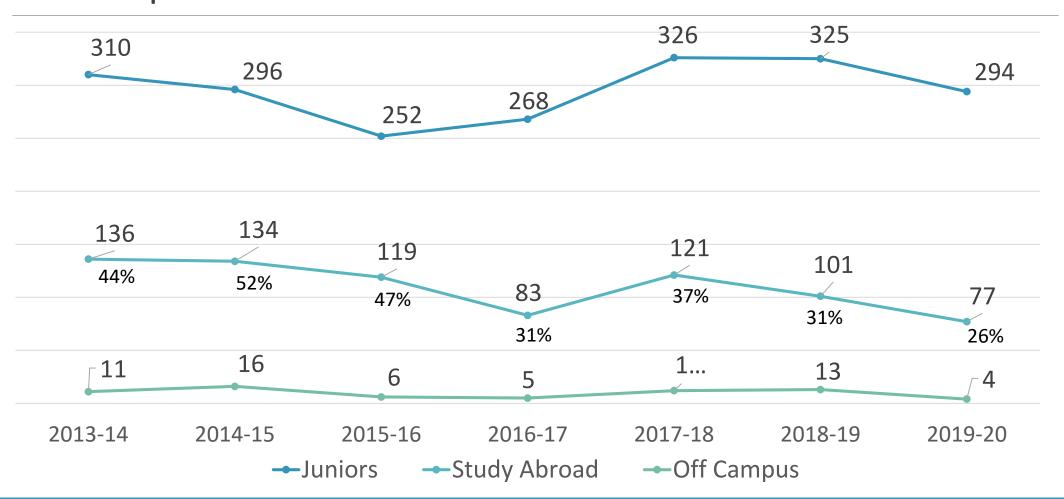
Length: Semester (95%) Academic Year (5%)

Generous Financial Aid: Tuition payments and tuition discounts remain the same

C. \$25,000 in travel stipends (Weissberg Equity and other)

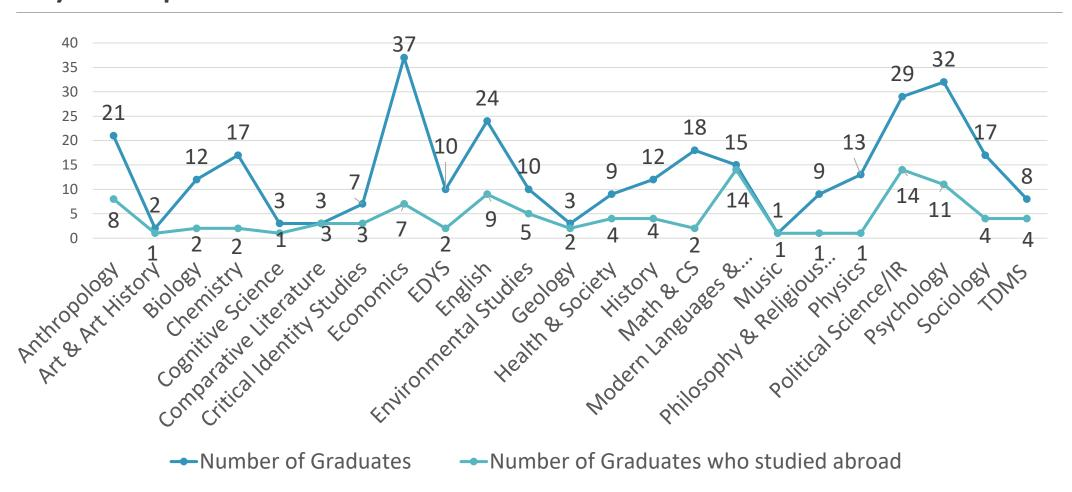
Emphasis on whole-student learning abroad (studies, engagement beyond the classroom, social identities)

### Study Abroad and Domestic Off-Campus Study in Comparison to Juniors

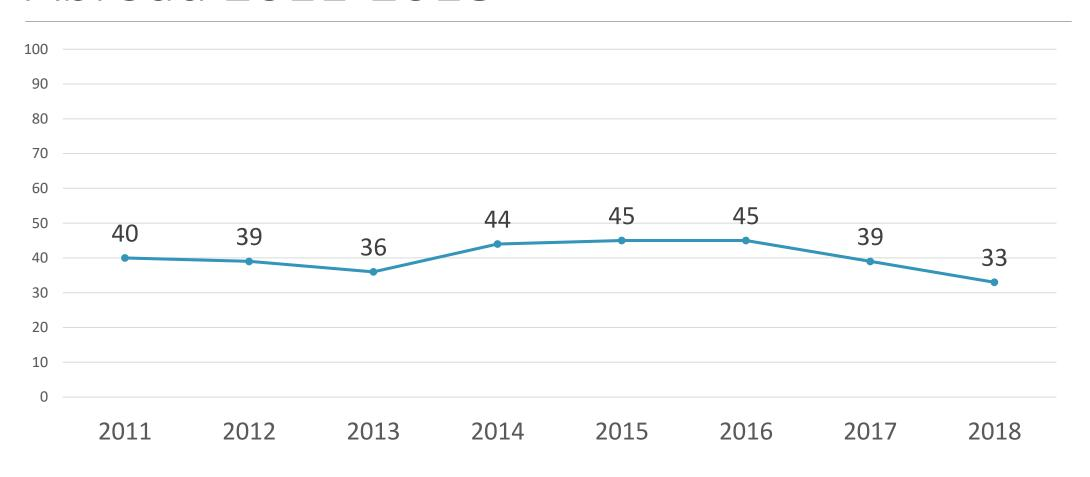


Note: In spring 2020, the Philadelphia Center will replace the ACM Chicago Program.

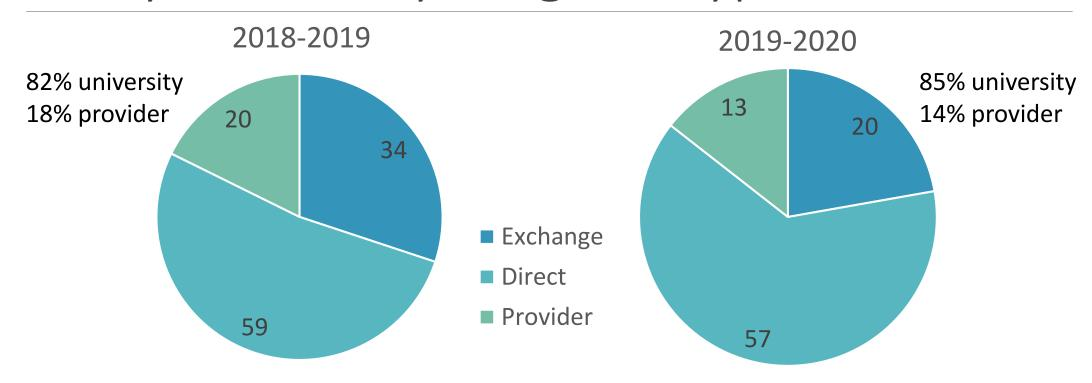
# 2018 Graduates Who Studied Abroad By Department



### Percentage of Graduates Who Studied Abroad 2011-2018



### Study Abroad by Program Type



**Exchanges and Direct:** enrollment in universities abroad

**Provider:** For-profit or non-profit organizations administering study abroad programs for students at U.S. colleges/universities.

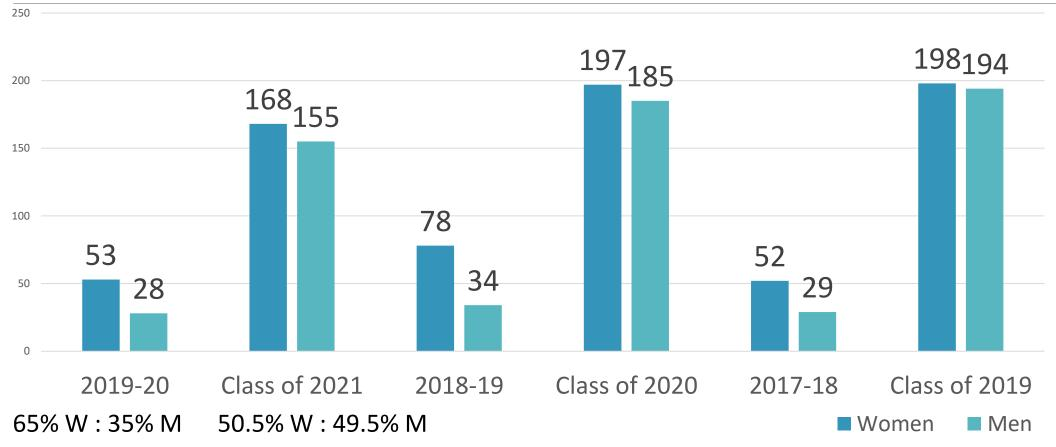
# Study Abroad & Off-Campus Study Tuition

AVERAGE SEMESTER TUITION by PROGRAM TYPE			
	2018-19	2019-20	
Exchange	\$712	\$1,334	
Direct enrollment	\$9,004	\$8,338	
Provider	\$13,515	\$14,585	
Average Study Abroad Tuition Across Program Types	\$8,317	\$8,070	
Domestic Off-Campus	\$16,104	\$14,597	
Average Tuition Paid to Beloit College*	\$10,350	\$8,718	

<sup>\*</sup>Tuition paid at time of admission Average semester tuition paid to Beloit (estimate) in 2019-20: \$7,000

Data Sources: Studio Abroad (Enrollment Data). Common Data Sets (Beloit tuition).

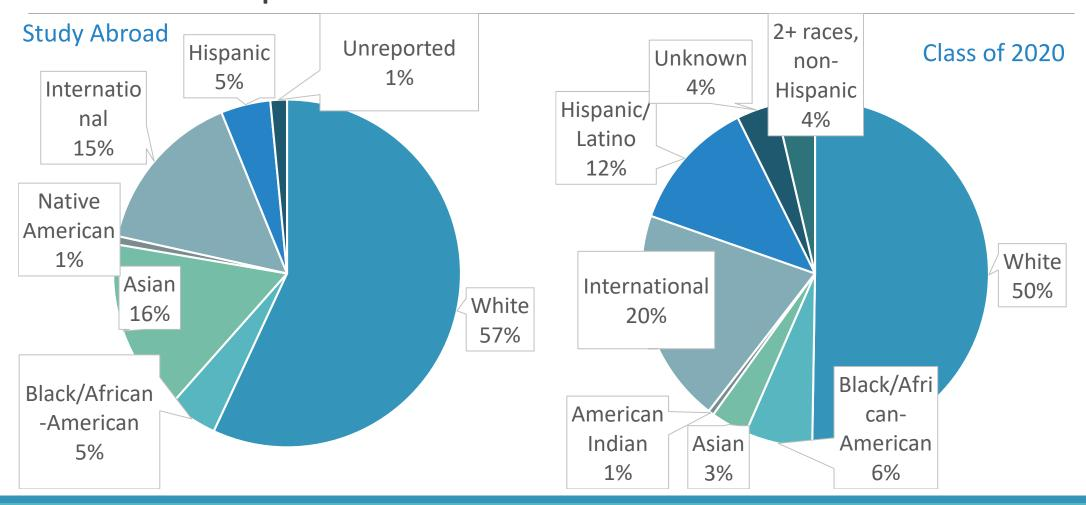
### Participation of Women and Men



The study abroad Women: Men ratio is similar across the U.S.

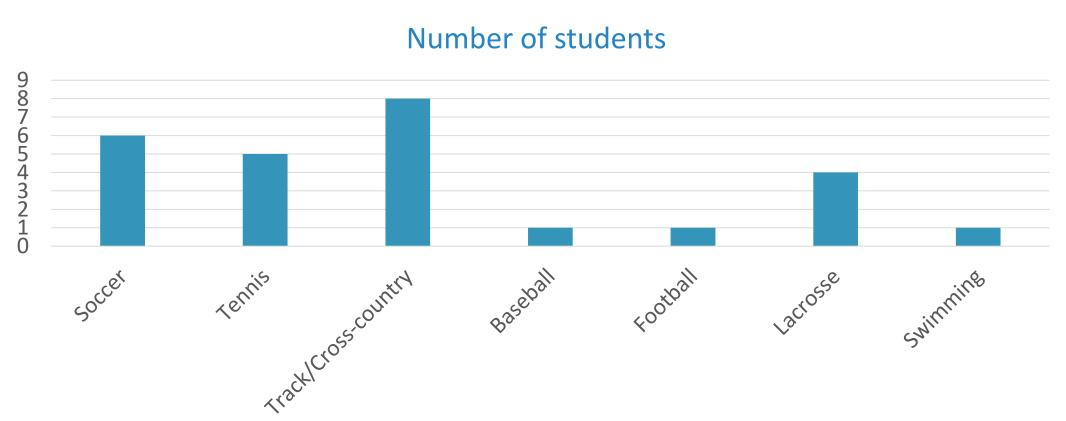
Note: Gender breakdown is binary due to the nature of data collection

# Study Abroad by race, ethnicity and citizenship 2018-2019



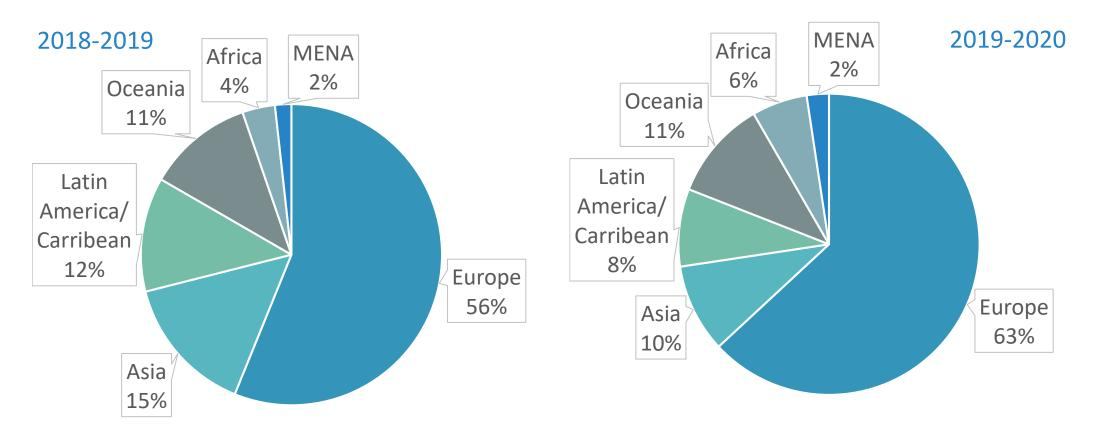
Hispanic/Latino students are most underrepresented in SA at Beloit. Nationally: 10% of study abroad.

# 2018-2019 Athletes Who Studied Abroad by Sport



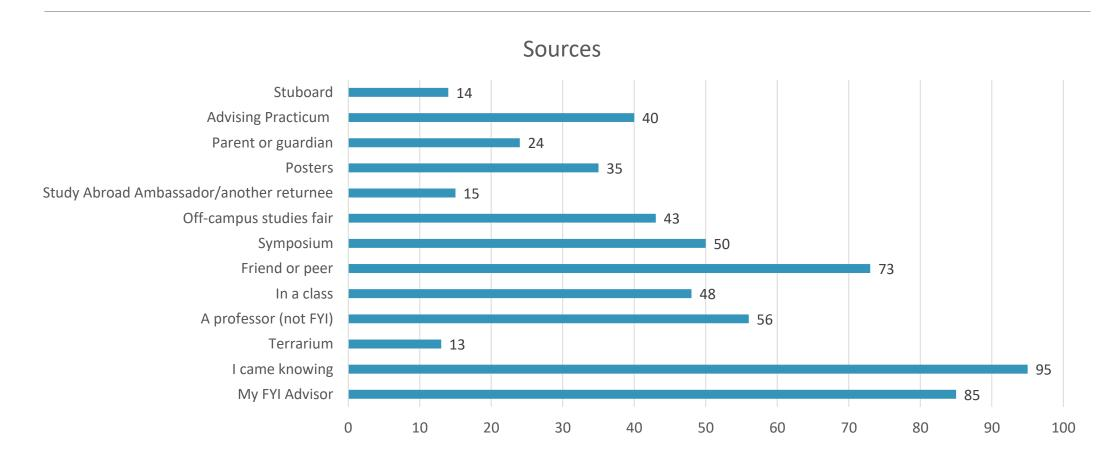
22% of students who studied abroad in 2018-19 were varsity athletes when they applied.

### Study Abroad by Region 2018-2020



Increase: Europe Steady: Oceania Decline: Asia, Latin America

## Sources of Information on Study Abroad 2018-2019



#### Questions for 2019-2020

1) Looking at the Liberal Arts Internationalization Model, what are Beloit College's strengths? What needs attention?

- 2) How can international education engage with the college's new commitments to
  - a) integrated learning outcomes, and
  - b) the channels program?

#### Data Sources:

Beloit College Common Data Set

Beloit College Uncommon Data Set

Fall 2018 Enrollment Reports

Study Abroad Data

International Student Data